



## 

#### **Current Status**

Project Schedule (Consolidated Tasks)

#### **HCP Vision Discussion:**

- Affordable Housing + Transit
- Draft Vision, Goals, and Objectives

**Next Steps** 

#### **Presentation Goal:**

✓ Discuss HCP Vision

#### **Acronyms**

IIJA

AHMP Broward County's Affordable

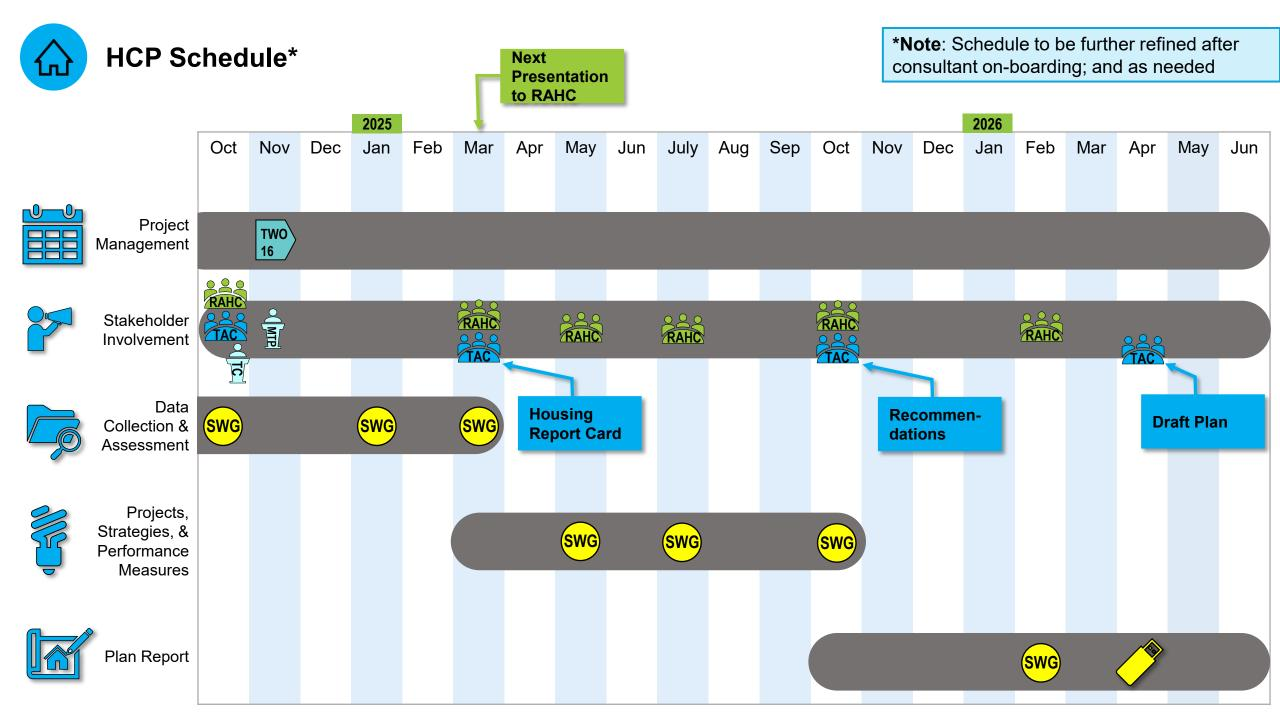
Housing Master Plan

HCP Housing Coordination Plan

Infrastructure Investment and

Jobs Act

SWG MPO Staff Working Group





# HOUSING & TRANSPORTATION SUBJECT BRIEF



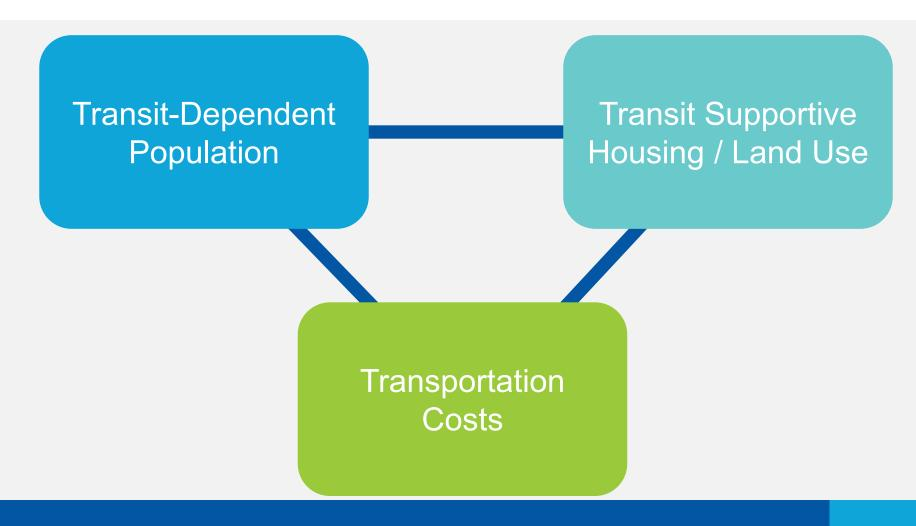
#### Why Is the Relationship between Housing and Transportation Important?

Housing is critical to how people travel – it's where almost all trips start and end. When coordinated, transportation and housing decisions can reinforce one another to improve **availability**, **affordability**, **and accessibility** of transportation and housing options. There is significant opportunity to enhance collaboration between decision makers in Florida to realize these benefits.

Availability, Affordability, and Accessibility











## Transit-Dependent Population

Population segments that historically have had a higher propensity to use transit and are dependent on public transit for their transportation needs: (1) older adults (also referred to as the elderly), (2) youth, (3) individuals living in households that are lowincome and (4) individuals that have no vehicles.

#### **Broward County Transportation Disadvantaged Service Plan Update**

#### TABLE 10 GENERAL TD POPULATION FORECAST

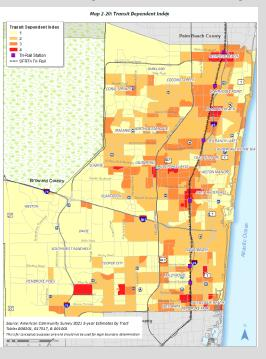
General TD Population Forecast Estimates	2024	2025
Non- elderly/disabled <mark>/low income</mark>	26,245	26,466
Non- elderly/disabled/not low income	399,625	403,000
Elderly/disabled/low income	20,721	20,896
Elderly/disabled/not low income	174,344	175,816
Elderly/non- disabled/ <mark>low income</mark>	30,318	30,574
Elderly/non- disabled/not low income	126,117	127,182
Not elderly/non- disabled/ <mark>low income</mark>	183,273	184,820
Total General TD Population	960,641	968,754
Total Population	1,958,956	1,975,499

49% of Broward
County population is
considered
Transportation
Disadvantaged
(2024)

27% of the Transportation Disadvantaged population are lowincome

https://www.browardmpo.org/major -initiatives/transportation-disadvantaged-services

#### Broward County Transit "Transit Development Plan" FY 2024-33 Transit Dependent Index Map







Transit Supportive Housing / Land Use

"High-Capacity Transit Investment requires complementary land uses and first/last mile connections to maximize their value"



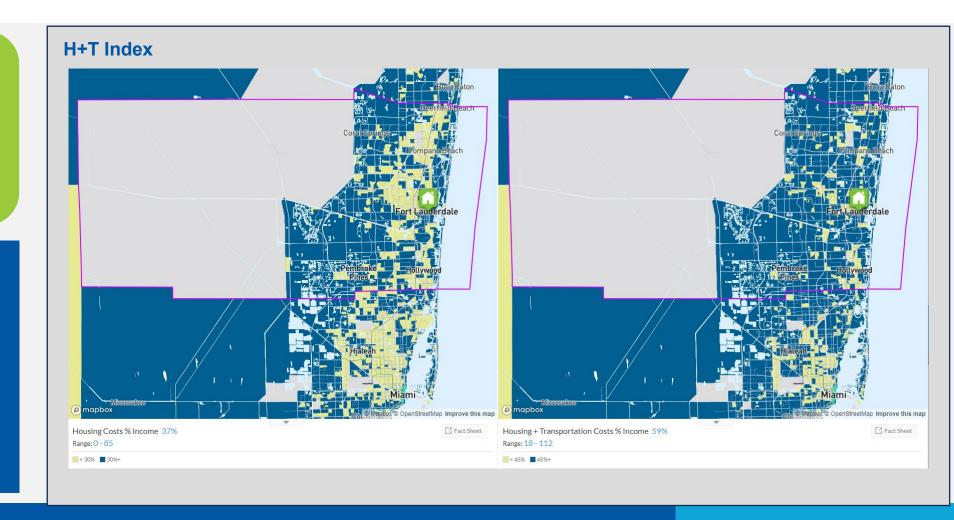




## Transportation Costs

The higher % of income spent on housing results in less money available for other costs, including transportation costs.

Transportation costs are typically the 2<sup>nd</sup> highest household expenses. FL is also experiencing transportation affordability issues (i.e. car insurance and cost for maintaining cars)



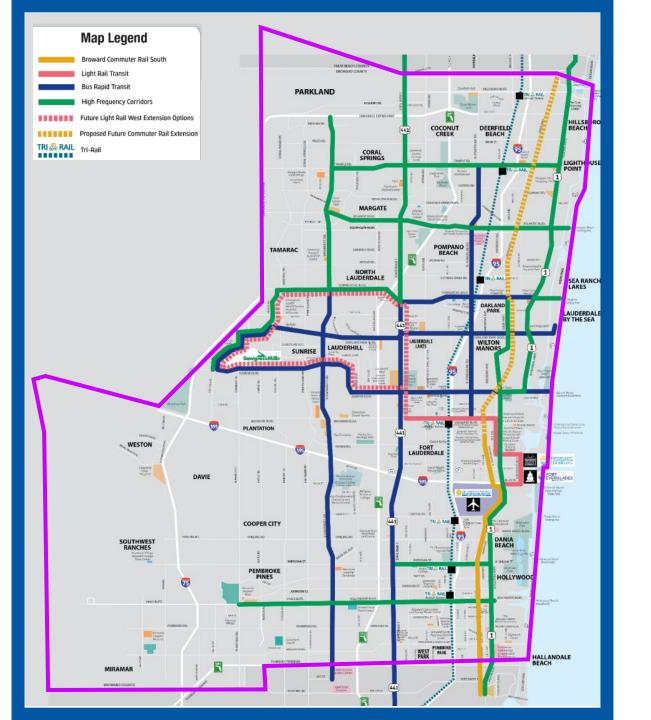


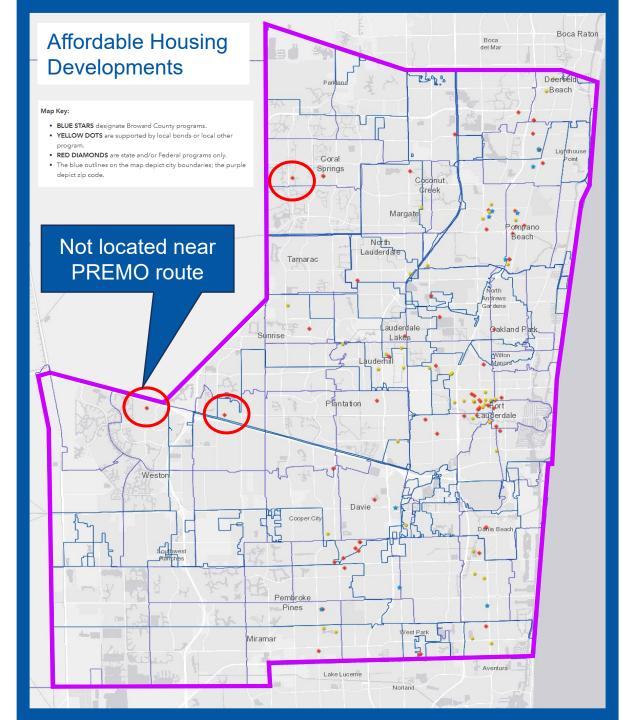
#### **HCP: Affordable Housing & Transit – A Primer**

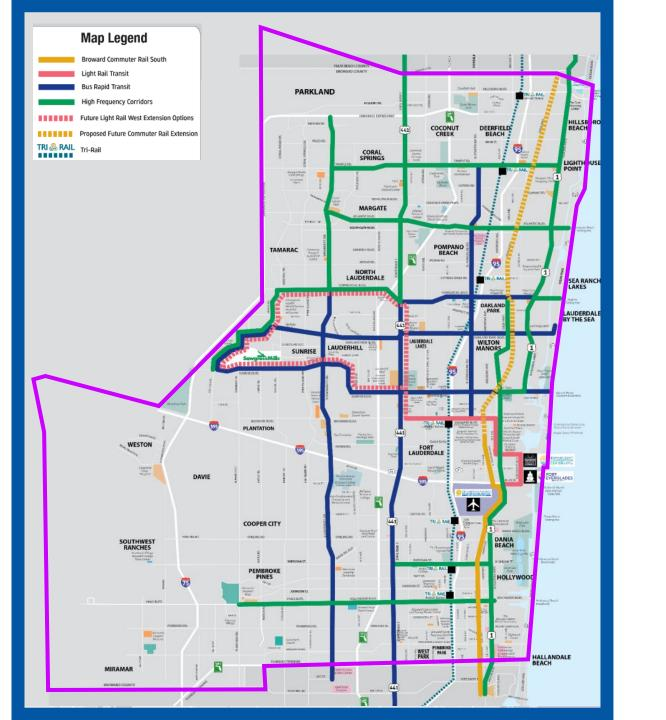
## PREMO Plan compared to Broward County Affordable Housing Maps

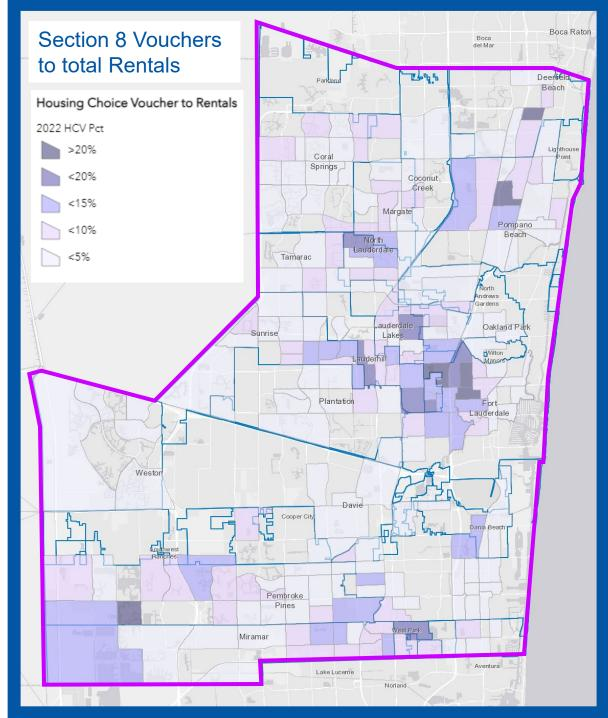


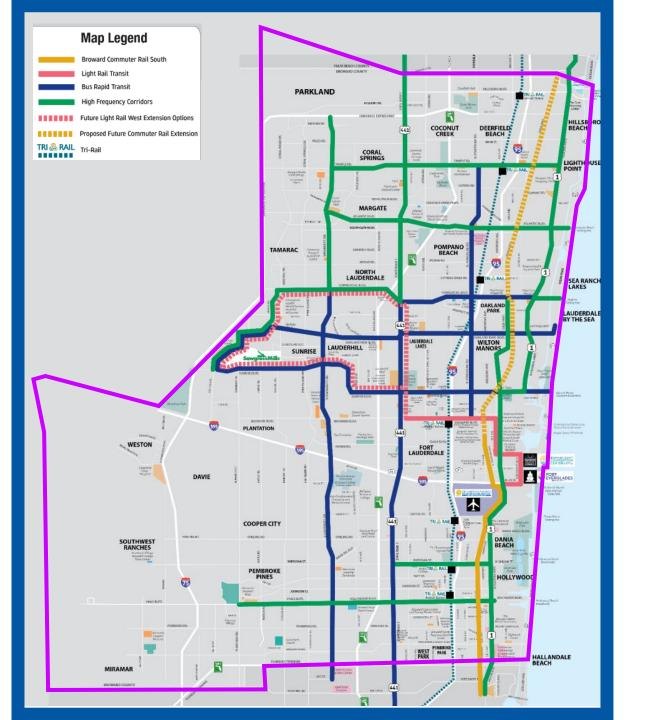


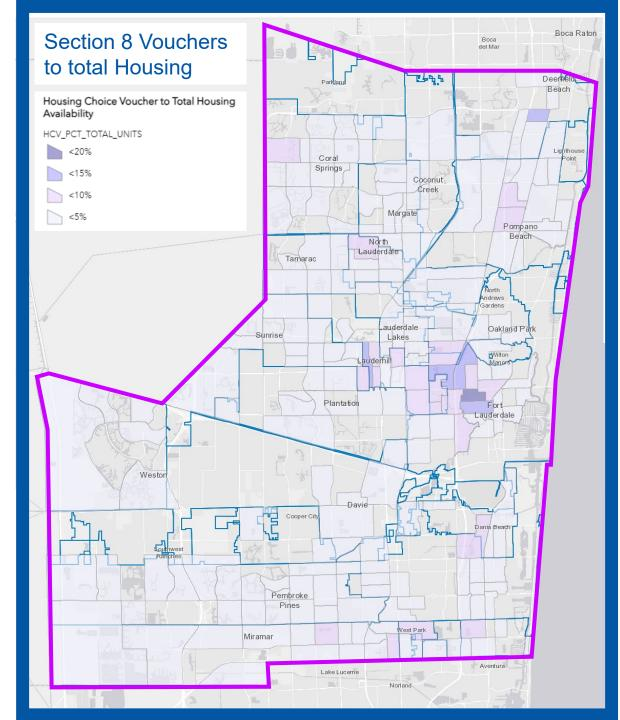


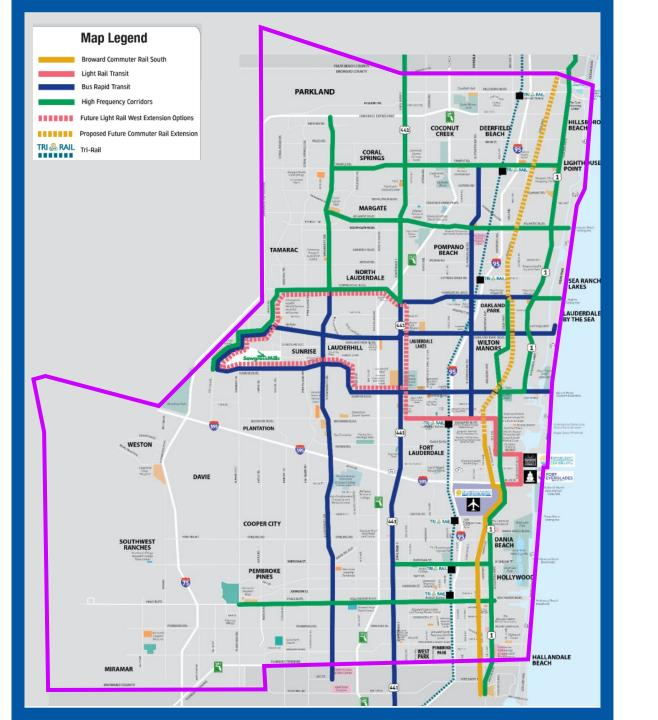


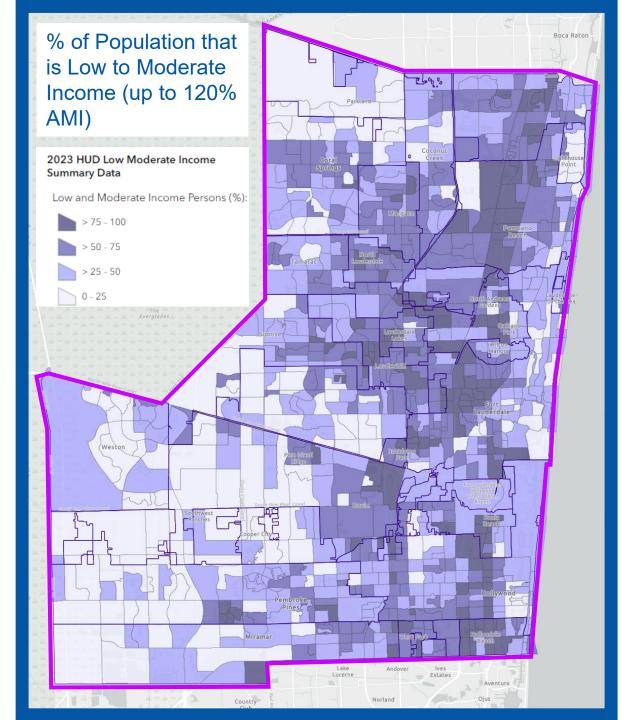


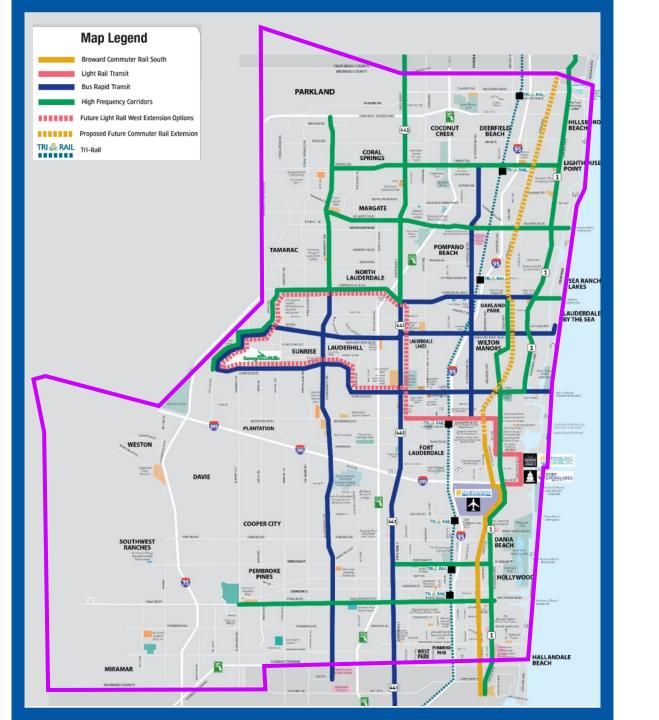


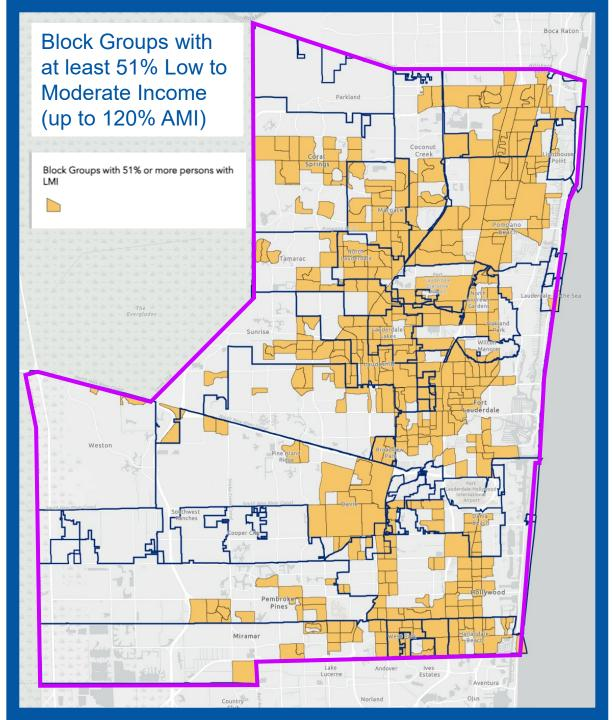






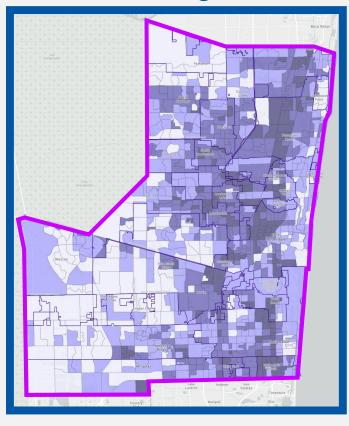






#### Where should Affordable Housing be located? 3 paradigms

(1) High
Concentration:
Affordable Housing
should be located
where there are
greater
concentrations /
populations of
low(er) income
residents



(2) High Opportunity:

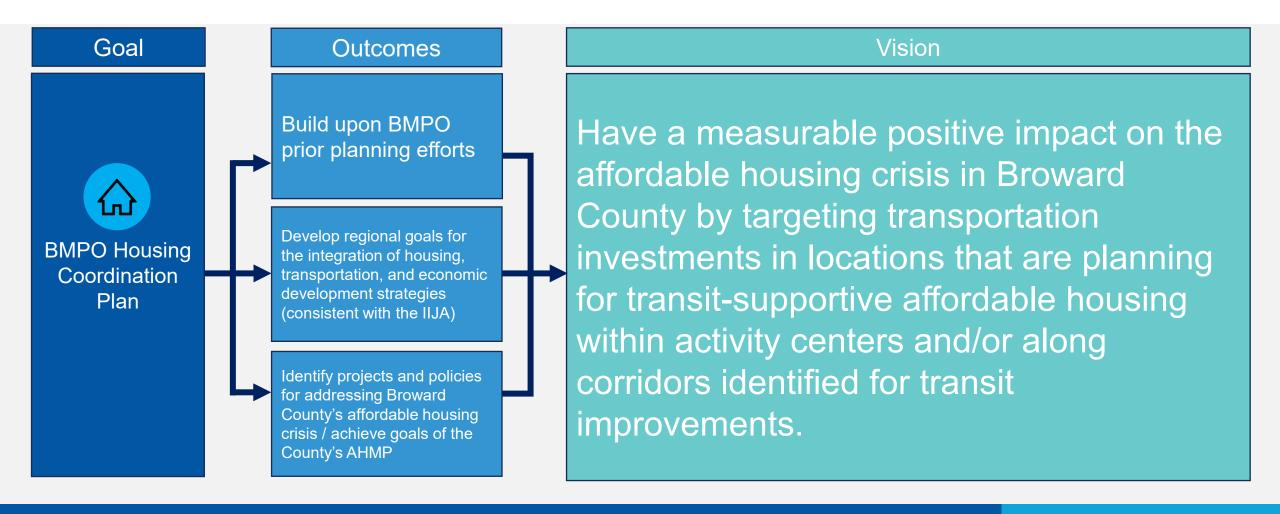
Affordable Housing should be located in proximity to transit, employment centers, and other QOL indicators



#### (3) Everywhere:

Affordable Housing is needed in all Broward County municipalities

#### **Recommendation: High Opportunity**





#### **Recommendation: High Opportunity**

#### What does this mean?

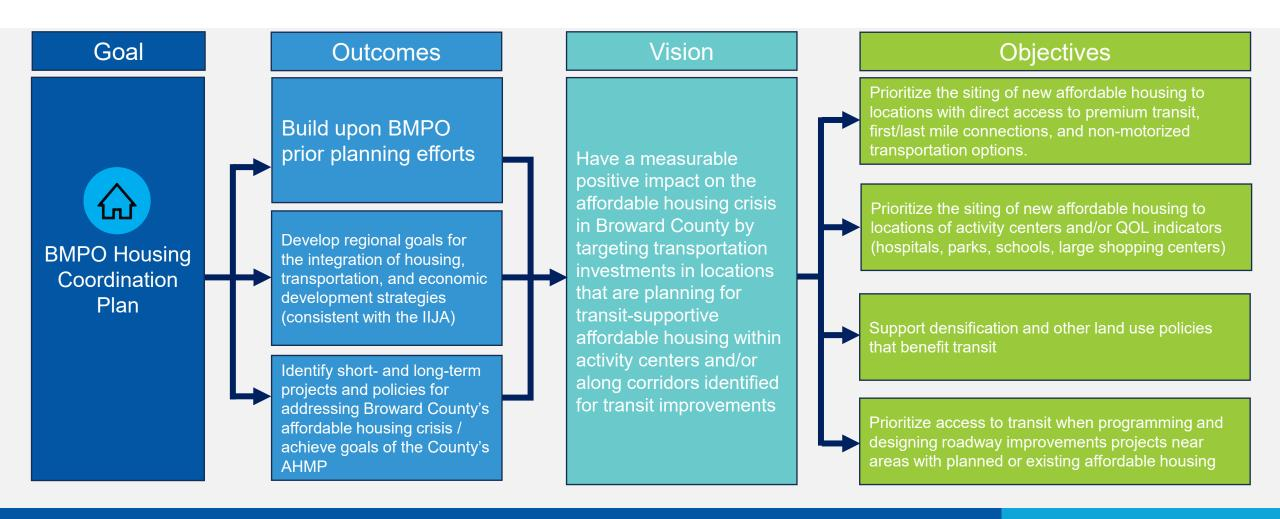
- MPO will target investments for locations that achieve <u>BOTH</u> of the following:
  - 1. Planning for transit-supportive affordable housing
  - 2. The location of the housing MUST be in an Activity Center Land Use OR along a PREEMO corridor
- This vision reflects BMPO's commitment to increasing affordable housing (Route to 2050) & targeted growth via highcapacity transit (Vision 2100).
- This vision addresses affordability by lowering both housing and transportation costs

#### Vision

Have a measurable positive impact on the affordable housing crisis in Broward County by targeting transportation investments in locations that are planning for transit-supportive affordable housing within activity centers and/or along corridors identified for transit improvements.



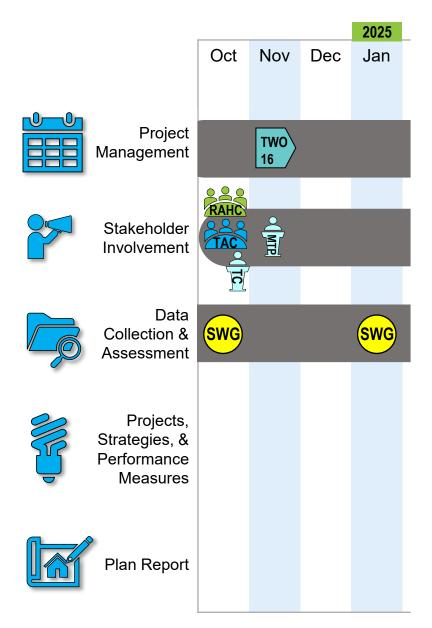
#### **High Opportunity**





#### **HCP Schedule: Next Steps**

\*Note: Schedule to be further refined after consultant on-boarding; and as needed



- Nov TBD Presentation to Housing Authorities Working Group (in conjunction with MTP 2050 outreach)
- NTP with Whitehouse Group (Agreement is on Nov MPO Board Mtg)
- Develop Stakeholder Engagement Plan
  - Schedule Stakeholder meetings
  - Prepare HCP webpage
  - Coordinate stakeholder schedule with RIP
- Data Collection (ongoing)
- Refine Vision; Prepare supporting Goals and Objectives
- Coordination with Thriving Communities team